

Http://www.gigalight.com.cr

Optical Network Transceiver Innovator

GHT-313G-L2xD 3Gbps Video SFP Optical Transmitter, 20km Reach

Features

- ♦ HD-SDI SFP Transmitter available
- ♦ SD-SDI SFP Transmitter available
- ♦ 3G-SDI SFP Transmitter available
- ♦ SMPTE 297-2006 Compatible.
- ♦ Metal enclosure for Lower EMI
- ♦ 1310nm DFB laser
- Supports video pathological patterns for SD-SDI, HD-SDI and 3G-SDI
- Compliant with SFP MSA and SFF-8472 with duplex LC receptacle
- Digital Diagnostic functions available through the I2C interface
- Compatible with RoHS
- ♦ +3.3V single power supply
- Operating case temperature:

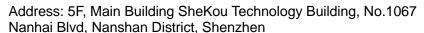
Standard: 0 to +70°C

Applications

- ♦ SMPTE 297-2006 Compatible Electrical-to-Optical Interfaces.
- ♦ HDTV/SDTV Service Interfaces.

Description

The video series transceivers are high performance, cost effective modules for duplex video transmission application over single mode fiber.



TEL: 86-755-26734300 FAX: 86-755-26738181





Http://www.gigalight.com.cn

Optical Network Transceiver Innovator

The transmitter is designed to transmit data rates from 50Mbps to 2.97Gbps and is specifically designed for robust performance in the presence of SDI pathological patterns for SMPTE 259M, SMPTE 344M, SMPTE 292M and SMPTE 424M serial rates. The module is fully compliant with SMPTE 297M-2006.

The transmitter is consists of two sections: a DFB laser transmitter and MCU control unit. All modules satisfy class I laser safety requirements.

The transmitter are compatible with SFP Multi-Source Agreement (MSA) and SFF-8472. For further information, please refer to SFP MSA.

Absolute Maximum Ratings

Parameter	Symbol	Min	Max	Unit
Supply Voltage	Vcc	-0.5	4.5	V
Storage Temperature	Ts	-40	+85	°C
Operating Humidity	-	5	85	%

Recommended Operating Conditions

- Commonwell Common Grant Commo						
Parameter		Symbol	Min	Typical	Max	Unit
Operating Case Temperature	Standard	Tc	0		+70	°C
poraumy case remperature	.0					°C
Power Supply Voltage		Vcc	3.13	3.3	3.47	V
Power Supply Current		Icc			350	mA
Data Rate				3		Gbps

Optical and Electrical Characteristics

Parameter	Syn	nbol	Min	Typical	Max	Unit	Notes
			Transmitter				
Centre Wavelength λ		λς	1260	1310	1360	nm	

Address: 5F, Main Building SheKou Technology Building, No.1067

Nanhai Blvd, Nanshan District, Shenzhen

TEL: 86-755-26734300 FAX: 86-755-26738181

Http://www.gigalight.com.cn

Page 2 of 17 Aug 01/2012 Rev.1.3



Http://www.gigalight.com.cn

Optical Network Transceiver Innovator

Spectral Width (-20dB)		σ			1	nm		
Side Mode Suppression Ratio		SMSR	30			dB		
Avei	rage Output Pov	ver	Pout	-6	-2	0	dBm	1
E	Extinction Ratio		ER	5	8		dB	
D:/	all Time	SD-SDI	1/1.6			1500		
	all Time ~80%)	HD-SDI	tr/tf			270	ps	2
()	,	3G-SDI				135		
	PRBS and	SD-SDI			70	200		
	colour	HD-SDI			50	135		
Total Output	bar	3G-SDI			70	100	ne	
Jitter		SD-SDI			200	300	ps	
	pathological	HD-SDI			115			
		3G-SDI			120			
Data In	put Swing Differ	ential	V _{IN}	400		1800	mV	3
Input D	Input Differential Impedance		Z _{IN}	90	100	110	Ω	
Disable TX Disable			2.0		Vcc	V		
Enable			0		0.8	V		
TX Fault	Faul	t		2.0		Vcc	V	
TATAUIL	Norm	al		0		0.8	V	

Notes:

- 1. The optical power is launched into SMF.
- 2. Rise and fall times, 20% to 80%, are measured following a fourth-order Bessel-Thompson filter with a bandwidth of 0.75~x clock frequency corresponding to the serial data rate
- 3. PECL input, internally AC-coupled and terminated.
- 4. Internally AC-coupled.

Timing and Electrical

Parameter	Symbol	Min	Typical	Max	Unit
Tx Disable Negate Time	t_on			1	ms
Tx Disable Assert Time	t_off			10	μs

Address: 5F, Main Building SheKou Technology Building, No.1067

Nanhai Blvd, Nanshan District, Shenzhen

TEL: 86-755-26734300 FAX: 86-755-26738181

Http://www.gigalight.com.cn

Page 3 of 17 Aug 01/2012 Rev.1.3



Http://www.gigalight.com.cn

Optical Network Transceiver Innovator

Time To Initialize, including Reset of Tx Fault	t_init		300	ms
Tx Fault Assert Time	t_fault		100	μs
Tx Disable To Reset	t_reset	10		μs
Serial ID Clock Rate	f_serial_clock		280	KHz
MOD_DEF (0:2)-High	V _H	2	Vcc	V
MOD_DEF (0:2)-Low	V _L		0.8	V

Diagnostics Specification

Parameter	Range	Unit	Accuracy	Calibration
Temperature	0 to +70	°C	±3°C	Internal / External
Voltage	3.0 to 3.6	V	±3%	Internal / External
Bias Current	0 to 100	mA	±10%	Internal / External
TX Power	-5 to 0	dBm	±3dB	Internal / External

I2C Bus Interface

The I2C bus interface uses the 2-wire serial CMOS E2PROM protocol. The serial interface meets the following specifications:

- 1. Support a maximum clock rate of 280Khz.
- 2. Input/Output levels comply with LVCMOS/LVTTL or compatible logics.

Low: 0 – 0.8 V High: 2.0 – 3.3 V Undefined: 0.8 – 2.0 V

Address: 5F, Main Building SheKou Technology Building, No.1067 Nanhai Blvd, Nanshan District, Shenzhen

TEL: 86-755-26734300 FAX: 86-755-26738181

Http://www.gigalight.com.cn

Page 4 of 17 Aug 01/2012 Rev.1.3



Optical Network Transceiver Innovator

Pin Definitions

Pin Diagram

SFP MSA Type

To	р	of	В	oa	rc

20	VEE_TX1
19	TD1-
18	TD1+
17	VEE_TX1
16	VCC_TX1
15	NC
14	NC
13	NC
12	NC
11	NC

Bottom of Board (as viewed through top of board)

1	VEE_TX1
2	TX1_FAULT
3	TX1_DIS
4	I ² C DATA
5	I ² C CLK
6	NC
7	NC
8	NC
9	NC
10	NC

Address: 5F, Main Building SheKou Technology Building, No.1067 Nanhai Blvd, Nanshan District, Shenzhen

TEL: 86-755-26734300 FAX: 86-755-26738181



Http://www.gigalight.com.cn

Optical Network Transceiver Innovator

Pin Descriptions (SFP MSA Type)

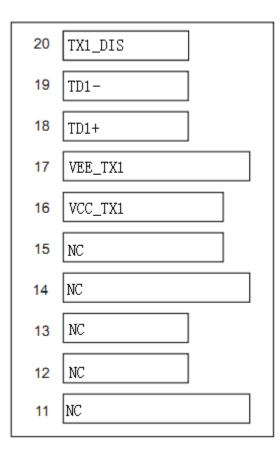
Pin	Signal Name	Description	Plug Seq.	Notes
1	V _{EET}	Transmitter Ground	1	
2	TX FAULT	Transmitter Fault Indication	3	Note 1
3	TX DISABLE	Transmitter Disable	3	Note 2
4	MOD_DEF(2)	SDA Serial Data Signal	3	Note 3
5	MOD_DEF(1)	SCL Serial Clock Signal	3	Note 3
6	NC	Not Connected		
7	NC	Not Connected		
8	NC	Not Connected		
9	NC	Not Connected		
10	NC	Not Connected		
11	NC	Not Connected		
12	NC	Not Connected		
13	NC	Not Connected		
14	NC	Not Connected		
15	NC	Not Connected		
16	V _{CCT}	Transmitter Power Supply	2	
17	V _{EET}	Transmitter Ground	1	
18	TD+	Transmit Data In	3	Note 4
19	TD-	Inv. Transmit Data In	3	Note 4
20	V _{EET}	Transmitter Ground	1	



Optical Network Transceiver Innovator

Non Standard Type

Top of Board



Bottom of Board (as viewed through top of board)

1	VEE_TX1
2	TX1_FAULT
3	NC
4	VEE_TX1
5	I ² C CLK
6	I ² C DATA
7	NC
8	NC
9	NC
10	NC

Pin Descriptions (Non Standard Type)

Pin	Signal Name	al Name Description		Notes
1	VEE_TX1	Transmitter 1 Ground	1	
2	TX1_ FAULT	Transmitter 1 Fault Indication	3	Note 1

Address: 5F, Main Building SheKou Technology Building, No.1067

Nanhai Blvd, Nanshan District, Shenzhen

TEL: 86-755-26734300 FAX: 86-755-26738181



Http://www.gigalight.com.cn

Optical Network Transceiver Innovator

3	NC	Not Connected		
4	VEE_TX1	Transmitter 1 Ground	1	
5	I2C CLK	SCL Serial Clock Signal	3	Note 3
6	I2C DATA	SDA Serial Data Signal	3	Note 3
7	NC	Not Connected		
8	NC	Not Connected		
9	NC	I Not Connected		
10	NC	Not Connected		
11	NC	Not Connected		
12	NC	Not Connected		
13	NC	Not Connected		
14	NC	Not Connected		
15	NC	Not Connected		
16	VCC_TX1	Transmitter Power 1 Supply	2	
17	VEE_TX1	Transmitter 1 Ground	1	
18	TD1+	Transmit 1 Data In	3	Note 4
19	TD1-	Inv. Transmit 1 Data In	3	Note 4
20	TX1_DIS	Transmitter 1 Disable	3	Note 2

Notes:

Plug Seq.: Pin engagement sequence during hot plugging.

- 1) TX Fault is an open collector output, which should be pulled up with a 4.7k~10kΩ resistor on the host board to a voltage between 2.0V and Vcc+0.3V. Logic 0 indicates normal operation; Logic 1 indicates a laser fault of some kind. In the low state, the output will be pulled to less than 0.8V.
- 2) TX Disable is an input that is used to shut down the transmitter optical output. It is pulled up within the module with a $4.7k\sim10k\Omega$ resistor. Its states are:

Low (0 to 0.8V): Transmitter on (>0.8V, < 2.0V): Undefined

High (2.0 to 3.465V): Transmitter Disabled Open: Transmitter Disabled

- 3) They should be pulled up with a 4.7k~10kΩ resistor on the host board. The pull-up voltage shall be VCC_TX1or VCC_TX2. I2C CLK is the clock line of two wire serial interface for serial ID I2C DATA is the data line of two wire serial interface for serial ID
- 4) TD1/2-/+: These are the differential transmitter inputs. They are internally AC-coupled, differential lines with 100Ω differential termination inside the module.

Address: 5F, Main Building SheKou Technology Building, No.1067

Nanhai Blvd, Nanshan District, Shenzhen

TEL: 86-755-26734300 FAX: 86-755-26738181 Http://www.gigalight.com.cn

Page 8 of 17 Aug 01/2012 Rev.1.3



Http://www.gigalight.com.cn

Optical Network Transceiver Innovator

Serial ID Field Memory Map

The module serial Id and calibration information is stored in the E2PROM of the SFP supervising device using the address map.

Byte Addr	Bit Size	Name	Description	Value (hex)
0	1	Identifier	Type of transceiver	82
1	1	Ext. Identifier	Extended identifier of type of transceiver	04
2	1	Connector	Code for connector type	07
3	1	Standards Compliance	For SMPTE259M/344M/292M/424M and SMPTE	41
4				
5				
6				
7	7	Transceiver	Code for electronic or optical compatibility, Not applicable.	
8				
9				
10				
11	1	Encoding	Code for serial encoding algorithm	30
12	1	BR, Nominal	Nominal signalling rate, units of 100MBd.	1E
13	1	Rate Identifier	Type of rate select functionality, Not applicable	
14	1	Length(SMF,km)	Link length supported for single mode fiber, units of km	14
15	1	Length (SMF)	Link length supported for single mode fiber, units of 100 m	00
16	1	Length (50um)	Link length supported for 50 um OM2 fiber, units of 10 m	00
17	1	Length (62.5um)	Link length supported for 62.5 um OM1 fiber, units of 10 m	00
18	1	Length (cable)	Link length supported for copper or direct attach cable, units of m	00
19	1	Length (OM3)	Link length supported for 50 um OM3 fiber, units of 10 m	00

Address: 5F, Main Building SheKou Technology Building, No.1067 Nanhai Blvd, Nanshan District, Shenzhen

TEL: 86-755-26734300 FAX: 86-755-26738181

Http://www.gigalight.com.cn

Page 9 of 17 Aug 01/2012

Rev.1.3



Http://www.gigalight.com.cn

Optical Network Transceiver Innovator

20				Х
21				Х
22				X
23				Χ
24				X
25				X
26				X
27	16	Vendor name	SFP vendor name (ASCII)	Х
28	10	Verider Hame	or i vender name (veeli)	Х
29				Х
30				Х
31				X
32				Х
33				X
34				X
35			_	X
36	1	Reserved	Reserved	00
37				00
38	3	Vendor OUI	SFP vendor IEEE company ID	00
39				00
40				Х
41				Χ
42				X
43				X
44				X
45				Χ
46	16	Vendor PN	Part number provided by SFP vendor (ASCII)	X
47				X
48				X
49				Х
50				Х
51				Х
52				Χ

Address: 5F, Main Building SheKou Technology Building, No.1067 Nanhai Blvd, Nanshan District, Shenzhen

TEL: 86-755-26734300 FAX: 86-755-26738181

Http://www.gigalight.com.cn

Page 10 of 17 Aug 01/2012 Rev.1.3



Http://www.gigalight.com.cn

Optical Network Transceiver Innovator

53				X
54				X
55				
56				
57	4	Vendor rev	Revision level for part number provided by vendor	Х
58	•	Vollagi Tov	(ASCII)	~
59				
60	2	Wavelength	Laser wavelength (Passive/Active Cable	
61	2	vvavelerigiri	Specification Compliance)	
62	1	Unallocated		
63	1	CC_BASE	Check code for Base ID Fields	
64	_	0.41	Indicates which optional transceiver signals are	
65	2	Options	implemented	
66	1	BR, max	Upper bit rate margin, units of %	05
67	1	BR, min	Lower bit rate margin, units of %	5F
68			X	
69				Χ
70				X
71				X
72 73				X
74				X
75				X
76	16	Vendor SN	Serial number provided by vendor (ASCII)	X
77				Х
78				Χ
79				Χ
80				Χ
81				X
82				X
83 84				Х
85				
86	8	Date code	Vendor's manufacturing date code	
87				

Address: 5F, Main Building SheKou Technology Building, No.1067 Nanhai Blvd, Nanshan District, Shenzhen

TEL: 86-755-26734300 FAX: 86-755-26738181

Http://www.gigalight.com.cn

Page 11 of 17 Aug 01/2012 Rev.1.3



Http://www.gigalight.com.cn

Optical Network Transceiver Innovator

88				
89				
90				
91	1	Diagnostic Monitoring Type	Indicates which type of diagnostic monitoring is implemented(if any) in the transceiver	28
93	1	Enhanced Options	Indicates which optional enhanced features are implemented(if any) in the transceiver	90
94	1	SFF-8472Compliance	Indicates which revision of SFF-8472 the transceiver complies with.	XX
95	1	CC_EXT	Check code for the Extended ID Fields	
96				0
97				0
98				0
99				0
100				0
101				0
102				0
103				0
104				0
105				0
106				0
107				0
108 109	32	Vendor Specific	Vendor Specific EEPROM	0
110	32	vendor Specific	Vendor Specific ELFICOVI	0
111				0
112				0
113				0
114				0
115				0
116				0
117				0
118				0
119				0
120				0
121				0
122				0

Address: 5F, Main Building SheKou Technology Building, No.1067 Nanhai Blvd, Nanshan District, Shenzhen

TEL: 86-755-26734300 FAX: 86-755-26738181

Http://www.gigalight.com.cn

Page 12 of 17 Aug 01/2012 Rev.1.3



Http	:// www.gigalight.com.cn	Optical Network Transceiver Innova	or
123			0
124			0
125			0
126			0
127			0

Digital Diagnostic Monitoring Interface (2-Wire Address A2H)

Byte Addr	Bit Size	Name	Description and Value of the Field
00-01	2	Temp High Alarm	MSB at lower address. 100°C
02-03	2	Temp Low Alarm	MSB at lower address50°C
04-05	2	Temp High Warning	MSB at lower address. 95°C
06-07	2	Temp Low Warning	MSB at lower address45°C
08-09	2	Voltage High Alarm	MSB at lower address. 3.7V
10-11	2	Voltage Low Alarm	MSB at lower address. 2.9V
12-13	2	Voltage High Warning	MSB at lower address. 3.6V
14-15	2	Voltage Low Warning	MSB at lower address. 3.0V
16-17	2	Bias High Alarm	MSB at lower address. 70mA
18-19	2	Bias Low Alarm	MSB at lower address. 8mA
20-21	2	Bias High Warning	MSB at lower address. 65mA
22-23	2	Bias Low Warning	MSB at lower address. 9mA
24-25	2	TX Power High Alarm	MSB at lower address. 3dBm
26-27	2	TX Power Low Alarm	MSB at lower address8dBm
28-29	2	TX Power High Warning	MSB at lower address. 2dBm
30-31	2	TX Power Low Warning	MSB at lower address7dBm
32-33	2		
34-35	2		
36-37	2		
38-39	2		
40-55	16	Reserved	Reserved

Address: 5F, Main Building SheKou Technology Building, No.1067

Nanhai Blvd, Nanshan District, Shenzhen

TEL: 86-755-26734300 FAX: 86-755-26738181



Http://www.gigalight.com.cn

Optical Network Transceiver Innovator

56-59	4		
60-63	4		
64-67	4		
68-71	4		
72-75	4		
76-77	2	TX_I (Slope)	Set to 1 for "internally calibrated" devices. Value is 01 00.
78-79	2	TX_I (Offset)	Set to zero for "internally calibrated" devices. Value is 00 00.
80-81	2	TX_PWR (Slope)	Set to 1 for "internally calibrated" devices. Value is 01 00.
82-83	2	TX_PWR (Offset)	Set to zero for "internally calibrated" devices. Value is 00 00.
84-85	2	T (Slope)	Set to 1 for "internally calibrated" devices. Value is 01 00.
86-87	2	T (Offset)	Set to zero for "internally calibrated" devices. Value is 00 00.
88-89	2	V (Slope)	Set to 1 for "internally calibrated" devices. Value is 01 00.
90-91	2	V (Offset)	Set to zero for "internally calibrated" devices. Value is 00 00.
92-94	3	Reserved	Reserved
95	1	Checksum	Checksum of bytes 0 – 94.
96-97	2	Temperature (MSB, LSB)	Internally measured module temperature
98-99	2	Supply Voltage (MSB, LSB)	nternally measured supply voltage in module
100-101	2	Bias(MSB, LSB)	Internally measured module bias
102-103	2	Tx Power(MSB, LSB)	Internally measured Tx Power Current
104-105	2		
106-107	2		
108-109	2	Reserved	Reserved
110	Bit7	Tx Disable State	Digital state of the TX Disable Input Pin.

Address: 5F, Main Building SheKou Technology Building, No.1067

Nanhai Blvd, Nanshan District, Shenzhen

TEL: 86-755-26734300 FAX: 86-755-26738181 Http://www.gigalight.com.cn

Page 14 of 17 Aug 01/ 2012

Rev.1.3



Http://www.gigalight.com.cn

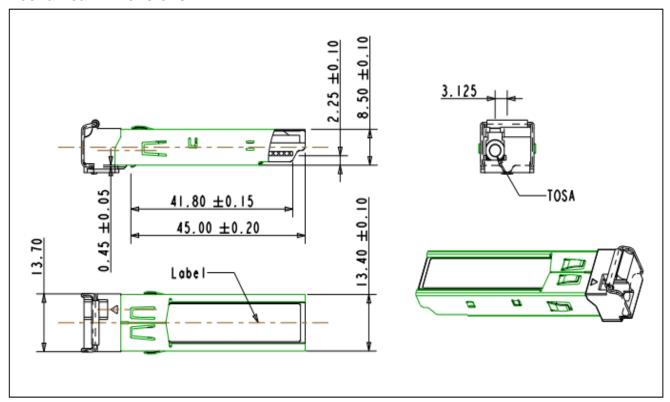
Optical Network Transceiver Innovator

110	Bit6	Soft Tx Disable	Bit 6
110	Bit5-Bit3	Reserved	
110	Bit2	Tx Fault	Bit 2
110	Bit1		
110	Bit0	Data_Ready	Bit 0
111	1	Reserved	Reserved
112			
113			
114-115	Reserved		Reserved
116			
117			
118-119	2	Reserved	Reserved
120-127	8	Vendor specific	
128-247	120	User EEPROM	User writable EEPROM
248-255	8	Vendor Specific	Vendor specific control functions

Http://www.gigalight.com.cn

Optical Network Transceiver Innovator

Mechanical Dimensions



Ordering information

Part Number	Product Description		
GHT-313G-L2CD	1310nm, 3Gbps, 20km,	0°C ~ +70°C, With Digital Diagnostic Monitoring	1
GHT-313G-L2CD(M)	1310nm, 3Gbps, 20km,	0°C ~ +70°C, With Digital Diagnostic Monitoring	2

Notes:

1. Non Standard Type.

2. SFP MSA Type.



Http://www.gigalight.com.cn

Optical Network Transceiver Innovator

Important Notice

Performance figures, data and any illustrative material provided in this data sheet are typical and must be specifically confirmed in writing by GIGALIGHT before they become applicable to any particular order or contract. In accordance with the GIGALIGHT policy of continuous improvement specifications may change without notice.

The publication of information in this data sheet does not imply freedom from patent or other protective rights of GIGALIGHT or others. Further details are available from any GIGALIGHT sales representative.

sales@gigalight.com.cn http://www.gigalight.com.cn