# HHUBER+SUHNER Cube Optics

## NETWORK CUBE CWDM-MUX-4+Exp+1310 Module

C-1706\_Rev.A

#### **Product Description**

- CWDM module for integration in 1 slot of the CUBO NETWORK CUBE WDM-Modular-Shell.
- The module contains 2 pieces of 4 channel + express+1310 CWDM multiplexers (one mux, one demux)
- CWDM multiplexers to mux and demux 4 channels 1471, 1491, 1591 and 1611; these correspond to the transceiver wavelengths from 1470 to 1610 nm
- The Express port may either be used as upgrade for up to 4 further CWDM channels (1511-1571) or as upgrade for one additional "broadband" (1504.5- 1577.5 nm) channel. Typical applications for the Express port: 10G XFP transceivers, standard FP laser. OTDR channel.
- The 1310 WWDMs multiplex, respectively demultiplex the 1310nm from the 1550nm band.
- The CWDM multiplexers are compliant with the ITU G.694.2 standard and Telcordia GR1221 (former Bellcore) standard and are designed to meet NEBS level 3
- The sub-system interoperates with any router, switch, DSLAM, SFP and GBIC, which supports the CWDM ITU G.694.2 standard
- Front panel is equipped with adapters according to customer choice (see below).

• Product Description: NETWORK CUBE CWDM-MUX-4+Exp+1310 Module

Product Code: C-1706

Connector Code: -XY (choose from table)

• Revision Level: -Rev.A

Example Order Code: **C-1706-11-Rev.A** for a module with SC/PC connectors on all ports

(Y) CWDM ports	Code
SC/PC	1
FC/PC	2
SC/APC	3
FC/APC	4
LC/PC	5
MU/PC	6
E2000	7
E2000/HRL	8
ST/PC	9



#### **Revision History**

No	Description	Date	Created by
Α	Initial release	25.03.06	Thomas Paatzsch
Α	Reduced Insertion Loss	08.04.08	Thomas Paatzsch
Α	Included typical insertion loss value	26.01.10	Islah Touhtouh

Rev. A / V00025\_5.0 Page 1/4



## **NETWORK CUBE** CWDM-MUX-4+Exp+1310 Module

C-1706\_Rev.A

### **General Specifications**

Operating Temperature	+0°C to +70°C
Storage Temperature	-40°C to +80°C
Max. optical Power	< 250 mW
Fiber Type	SMF-28 compatible Ø 9 / 125 / 250μm
Optical Adapters	to be selected by customer via order code

### Optical Performance of each of the 2 Multiplexers (1 mux, 1 demux)

On anoting about a				
Operating channel	<b>.</b>			
CWDM [nm]	C1=1471 C2=1491	1 C3=1591 C4=	=1611	
Express [nm]	Exp = 1511 - 1571			
WWDM [nm]	W = 1310			
Channel Width				
CWDM channels	>13 nm			
Express ("Exp") channel	1504.5-1577.5 nm			
WWDM channel	+/- 50 nm			
Insertion Loss	max <sup>1</sup>	typical 2		
CWDM channels	< 2.5 dB	1,7 dB		
Express ("Exp") channel	< 2.5 dB	1.4 dB		
WWDM channel	< 1.6 dB	1.2 dB		
Isolation				
CWDM adjacent channel	> 30 dB			
CWDM non-adjacent channel	> 40 dB			
CWDM channels at Exp port	> 28 dB			
Exp channel at CWDM ports	> 30 dB			
Exp, CWDM ch's at WWDM port	> 45 dB (Demux),	> 15 dB (Mux)		
WWDM ch's at Exp, CWDM port	> 45 dB (Demux),	> 15 dB (Mux)		
Isolation spectral range	1260 nm to 1620nn	n		
Polarization Dependent Loss	< 0.2 dB			

Page 2/4 Rev. A / VO0025\_5.0

<sup>&</sup>lt;sup>1</sup> Max. insertion loss over channel bandwidth, valid over full operating temperature range and all states of polarization with optical connectors. The typical

connector loss is 0.4 dB for a pair of connectors.

<sup>2</sup> Typical insertion loss is defined as typical value over channel bandwidth, full operating temperature range and methods from actual production data to reflect the majority of cases.

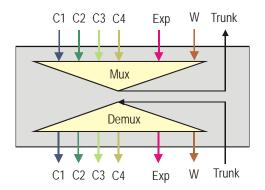
# HUBER+SUHNER Cube Optics

NETWORK CUBE CWDM-MUX-4+Exp+1310 Module

C-1706\_Rev.A

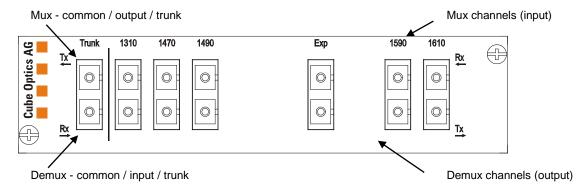
#### **Package Dimensions and Front Plate design**

Logical setup



#### **Connection Scheme**

- The module contains the adapters for one multiplexer (C1-C4, Exp, W) on the top and one demultiplexer (C1-C4, Exp, W) on the bottom
- The channels are marked with "1470", "1490", "1590" and "1610" corresponding to the 4 corresponding transceiver wavelengths, repectively as "exp" for the express port and as "1310" for the WWDM port.
- The common ports are marked as "Trunk".



Please note, that the actual layout depends on the chosen connector type as well as other factors. However, the principal scheme stays the same.

Rev. A / V00025\_5.0 Page 3/4

# HUBER+SUHNER Cube Optics

## NETWORK CUBE CWDM-MUX-4+Exp+1310 Module

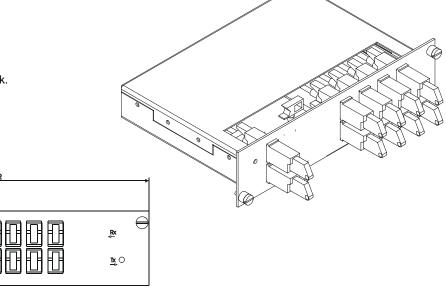
C-1706\_Rev.A

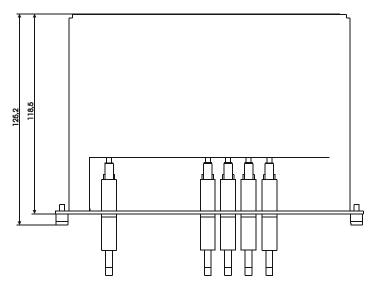
#### Layout and dimensions

Width: 166 / 182 mm
Height: 25.75 / 44 mm
Depth: 118.5 / 125.2 mm

• The color of the module is light gray

• All fonts and labels are printed in black.





The displayed image only shows the physical dimensions and does not necessarily correspond to the specific configuration of the module!

HUBER+SUHNER Cube Optics AG is certified according to ISO 9001.

#### WAIVER

It is exclusively in written agreements that we provide our customers with warrants and representations as to the technical specifications and/or the fitness for any particular purpose. The facts and figures contained herein are carefully compiled to the best of our knowledge, but they are intended for general informational purposes only.

HUBER+SUHNER Cube Optics AG Robert-Koch-Strasse 30 55129 Mainz Germany

phone: +49-6131-69851-0 fax: +49-6131-69851-79 sales.cubo@hubersuhner.com

www.hubersuhner.com www.cubeoptics.com

Rev. A / VO0025\_5.0 Page 4/4