
Angular Tunable Filter

Features / Benefits

- Flat-top transmission spectrum
- Up to 40nm wavelength tuning range
- Low PDL
- Tuning with stepper motor


Applications

- Optical testing
- Dynamic channel selection in DWDM network
- Optical performance monitoring
- Noise suppression



Thin-film based tunable filter is an ideal candidate for telecom application, especially for DWDM system, on account of its low insertion loss, flat-top transmission spectrum, and excellent thermal stability. With a innovative coating structure to increase the fabrication tolerance at larger AOI and new optical scheme to minimize PDL issue, Lightwaves2020's step motor controlled 50GHz Angular Tunable Filters (ATF) is a better choice for competitive cost and compact size consideration.

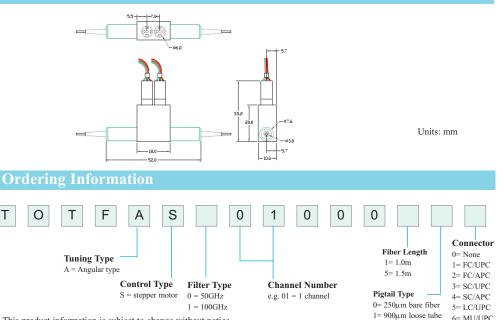




Angular Tunable Filter

Specifications			
Parameters	Unit	C-band	Liband
Nominal Wavelength	nm	1530-1565	1570-1605
Maximum Insertion Loss	dB	< 4.0	
PDL	dB	< 0.4	
-0.5dB Bandwidth	nm	> 0.12	
-20dB Bandwidth	nm	< 1.10	
Maximum Back-reflection	dB	< -40	
Maximum Chromatic Dispersion	ps/nm	± 100	
CW Temperature Stability	pm/°C	< 1.0	
Wavelength Tuning Resolution	pm	10 (Typical)	
Wavelength Setting Error	pm	≤ ±50	
Wavelength Repeatability	pm	$\leq \pm 20$	
Tuning Voltage	VDC	0 - 5	
Tuning Speed	S	<2 for full-band tuning	
Operating Temperature	°C	0 - 70	
Storage Temperature	°C	-40 - 85	

Parameters are specified for the whole wavelength range over all polarization states and operating temperature range and excluding connectors, unless otherwise specified.





* This product information is subject to change without notice

6= MU/UPC